Homework Week 3


- 1. <u>Writing</u> Practice writing the letter "Ff" using the examples to correctly form each letter. Start at the top of the line for the capital F and lower-case f. Remember to put one finger between each letter and do your neatest work.
- 2. Mr. Rooster's "R" Neatly color all of the pictures that start like the word rooster. Can you find other words that begin with this sound around your house? Do you know any words that end with the sound of R?
- 3. <u>Matching Rhyming Words</u> Color all of the pictures and draw a line to match the rhyming words. Do you know other words that rhyme? Can you tell words that rhyme with nail, rug, cat, tip, and blue? Practice rhyming words this week.
- 4. Where is the Pumpkin? We are learning about positional words this week. Draw a pumpkin in each box to tell where the pumpkin should be. Then color all of the pictures. Cut out the boxes and put the pages in order to make a little book. Staple the book together and practice reading your book.
- 5. <u>Funny Fish</u> Follow the directions to complete the page. Can you count to 100 by 10s? How high can you count by 5s? Practice counting by 1s, 5s, and 10s!

Return all work on Friday! Name_____ Fish fish

Mr. Rooster's "R"



Color the pictures that begin like rooster.



Matching Rhyming Words

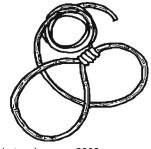
Color the pictures and draw a line to match the rhyming words.




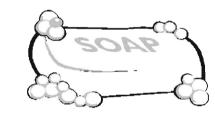















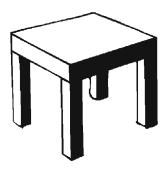




Where is the Pumpkin?




By_____



The pumpkin is on the table.

•




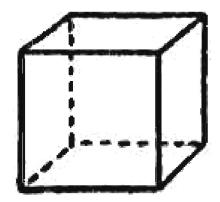
The pumpkin is under the tree.



The pumpkin is in front of the house. 3

Cut out all of the pictures and staple into a book.





The pumpkin is beside the cat.

4

The pumpkin is in the box.

5





The pumpkin is behind the girl.

6

The pumpkin is next to the boy.

7

Funny Fish

Name_____

Color 5 fish red, 5 fish blue and 5 fish yellow. How many fish all together? _____ Can you count by 5s?

