

Week 4

- 1. "Writing Letters E-H" Examples are given for correctly forming the capitals and lower-case letters E-H. Please use neat writing and space numbers correctly.
- 2. "Consonant Blends" Draw a line to connect the correct beginning sound of each picture to the correct consonant blend letters.
- 3. "My Bunny Story" You may choose to write a make believe (fictional) story or you might like to write factual information about rabbits. Please write at least three sentences. You may ask for help, if needed.
- 4. "Counting by 2s and 5s" Count by 5s in the top section of the paper and write the answer in the box. Count by 2s in the bottom section and write the answer. Continue to practice counting by 2s and 5s throughout the week starting at different numbers.
- 5. "Subtraction" Use the houses to help you find the answer. Write the numbers to the equations on the lines below as shown in the first sample problem.



Name_____

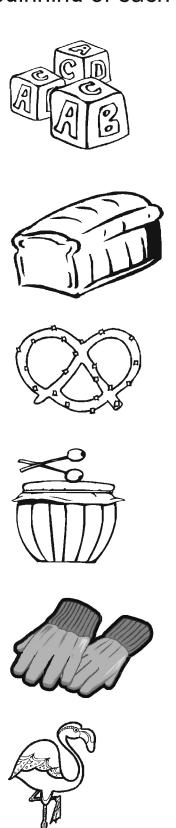
Writing Letters E-H



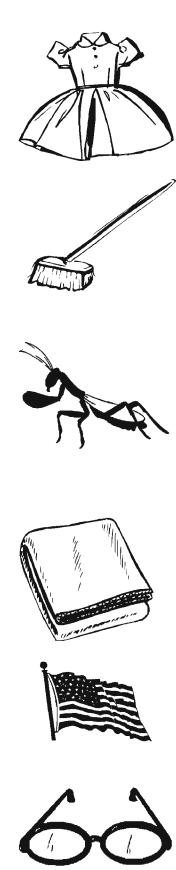
3 → -	
↓i 111111111111111111111111111111111111	
2	
$ \begin{array}{c} -1 & 2 \longrightarrow \\ \hline 3 \longrightarrow \\ \end{array} $	
2	
•	
$-\left(-2\right)$	
$-\frac{1}{2}$	
- 3	
-1	
	<u></u>
+1 1	

Consonant Blends

Draw a line to match the consonant blend with the sound you hear at the beginning of each picture.









My Bunny Story

4		 						
1						1		
7	 	 						
							-/	

Name_____






Counting by 2s and 5s

Count by 5s and write the number.



Count by 2s and write the number.



Subtraction

Count the houses to find the answer. Write the equation on the lines.

